

DIY

HAPPILY EVER AFTER JAR



THE ELEPHANTSHOE HAPPILY EVER AFTER JAR IS A LARGE CONSOL JAR FILLED WITH 15 DAYS OF MARRIAGE ADVICE CARDS, I FOR EACH OF THE 15 DAYS LEADING UP TO THE BIG DAY. THE MESSAGES ARE DESIGNED TO BE SMALL REMINDERS TO THE BRIDE OF THE REAL REASON BEHIND HER WEDDING DAY, TO HELP HER TAKE HER MIND OFF OF ALL THE PLANNING AND HAVE A MOMENT IN THE DAY WHERE SHE CAN FOCUS ON HER FUTURE MARRIAGE AND LIFE AFTER THE DRESS.

PLACE EXTRA SPECIAL SPOILS IN THE JAR ALONG WITH THE MESSAGES LIKE COFFEE VOUCHERS, SPA PAMPERS, EARRINGS AND NAIL POLISH TO PERSONALISE YOUR GIFT.

DIRECTIONS:

- 1. Please print pages 2-7 of the downloaded document onto a white A4 card stock.
- 2. Cut out the happiness cards and the labels using a craft knife and ruler or a pair of scissors.
- 3. Fold the happiness cards in half, punch through the end of both sides of the folded card with a single hole punch. Thread through twine or ribbon closing the two sides together and make a small bow.
- 4. Add additional small special spoils to the jar for the bride to be, e.g. coffee voucher, earrings, nail polish.
- 5. Place all 15 happiness cards in a large Consol mason jar and screw on the lid.
- 6. Using spray glue, apply glue to the back of one of the circular labels and stick this to the top of the jar lid.
- 7. Punch the name label in the centre of the grey spot and thread through your choice of twine or ribbon,
 write the bride to be's name and attach this label to the neck of the jar.
- 8. Lastly apply double sided tape to the little handmade label and stick this over the lid and the neck of the glass jar.

{SHOPPING LIST}

LARGE CONSOL GLASS MASON JAR
6 SHEETS WHITE CARD
TWINE OR RIBBON
SINGLE HOLE PUNCH
CRAFT KNIFE
RULER
SCISSORS

DOUBLE SIDED TAPE
TREATS FOR THE BRIDE TO BE

VISIT our shoppe & purchase some of the goodies you may need to create this DIY www.elephantshoe.com

{ FREE PRINTABLES } PLEASE NOTE:


All the freebies made available by ELEPHANTSHOE are created for personal use only. Commercial use of these designs are strictly prohibited. You are therefor able to use these designs in any way as long as it is not meant to generate profit. You may not use the designs for business purposes or for your branding. Alterations to or redistribution of the files are prohibited. Please reference ELEPHANTSHOE or direct to our blog should you want to share the freebies on your website or blog.

http://blog.elephantshoe.com


C 2013 ELEPHANTSHOE ALL RIGHTS RESERVED

PAGE No : **02**

Happily Ever After



WANT A MARRIAGE MORE BEAUTIFUL THAN YOUR WEDDING



Neglect the whole world rather than each other.

FAWN WEAVER



TRUE LOVE **BEGINS** WHEN **NOTHING IS LOOKED FOR** IN RETURN

ANTOINE DE SAINT-EXUPERY

PAGE No: 03 Happily Ever After



PAGE No : **04** Happily Ever After



PAGE No : **05**

Happily Ever After




A HAPPY MARRIAGE DOESN'T MEAN YOU HAVE A PERFECT SPOUSE OR A PERFECT MARRIAGE. IT SIMPLY MEANS YOU'VE CHOSEN TO LOOK BEYOND THE IMPERFECTIONS IN BOTH

FAWN WEAVER



The greatest marriages are built on teamwork. A mutual respect, a healthy dose of admiration, and a never-ending portion of love and grace:

FAWN WEAVER




A GREAT MARRIAGE IS NOT WHEN THE PERFECT COUPLE COMES TOGETHER. IT IS WHEN AN **IMPERFECT COUPLE** LEARNS TO ENJOY THEIR DIFFERENCES.


DAVE MEURER

PAGE No: 06

Happily Ever After








FRIENDSHIP IS KEY TO A GREAT MARRIAGE

so fill your heart with what's important and be done with all the rest

BIG THINGS OFTEN HAVE SMALL **BEGINNINGS**

PAGE No: 06 Happily Ever After





HAND MADE









